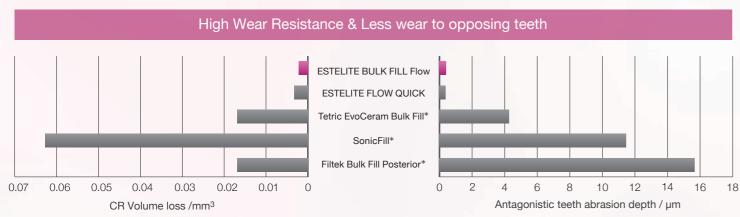
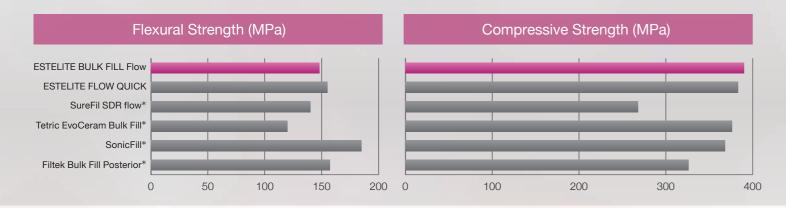
## Reliable 2

ESTELITE BULK FILL Flow has comparable properties to its competitors, including low shrinkage stress and good radiopacity (170%). Its high compressive strength and wear resistance makes ESTELITE BULK FILL Flow ideal for occlusal force-bearing areas.



Wear resistance carried out for 50,000 cycles under 0.66MPa load.



### Product Packages Available



#### **ESTELITE BULK FILL Flow Syringe Refills**

Contents: 1 syringe (3.0g); 10 metal tips; shade card Available in 5 shades: A1, A2, A3, B1, U



## **Tokuyama Dental Corporation**

38-9, Taitou 1-chome, Taitou-ku, Tokyo, Japan TEL:+81-3-3835-2261 FAX:+81-3-3835-2265 Email: export-2@tokuyama-dental.co.jp URL: www.tokuyama-dental.com



#### **ESTELITE BULK FILL Flow PLT Refills**

Contents: 20 PLTs(0.2g each); shade card Available in 5 shades: A1, A2, A3, B1, U

#### Accessory

#### **TOKUYAMA Dispensing Tip**

Contents: 50 metal tips



# Simple

- · Only One layer up to 4mm, NO capping layer required
- Quick 10 second curing time
- Easy Polishing

# High Esthetics

- Blends easily with the surrounding dentition
- Superior Long-lasting Glossiness

## Reliable

- · Low Shrinkage Stress
- Good Cavity Adaptability
- · High Wear Resistance and Less wear to opposing teeth





#### The reasons are:

## Simple

ESTELITE BULK FILL Flow is different from the traditional 2mm incremental technique and commercial bulk fill flowable composites requiring a universal cap. With ESTELITE BULK FILL Flow, ONLY one layer up to 4mm is required to complete a restoration. A quick curing time and easy polishing also make the procedure shorter and simpler without sacrificing esthetics.

#### Simple Filling





**ESTELITE BULK FILL Flow** ONLY One layer

- ▶ No incremental placement
- ▶ No capping layer required
- ► Single fill up to 4mm





Incremental technique Bulk fill flowable with universal cap

## High Esthetics

#### - Blocking out cavity undercuts before fabrication indirect restorations - Repair of porcelain/composite

#### Natural Esthetic Effect

A chameleon effect and the proper translucency of the ESTELITE BULK FILL Flow create a superior match to the surrounding dentition. As a result, the margin between the tooth and the composite is invisible.





ESTELITE **BULK FILL Flow** (U)



flow\* (U)





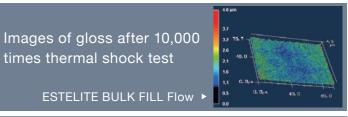
Filtek Bulk fill Posterior\* (B1)


#### Superior Long-lasting Gloss

- Direct anterior and posterior restorations

- Cavity lining

The Supra-Nano Spherical filler in ESTELITE BULK FILL Flow makes polishing easy. The unique size and shape of the particles allow for a long-lasting smooth surface and gloss.






## Reliable 1

Indications

#### Quick Curing




10 second light cure (≥ 800mW/cm<sup>2</sup>)



#### Supra-Nano Spherical filler

- Good polishability
- Superior long-lasting gloss



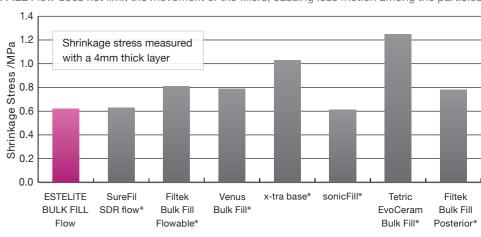
#### Round composite filler

- Stress relief
- Prepolymerized by Supra-Nano Spherical filler and monomer

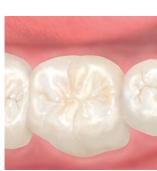
### Low Shrinkage Stress

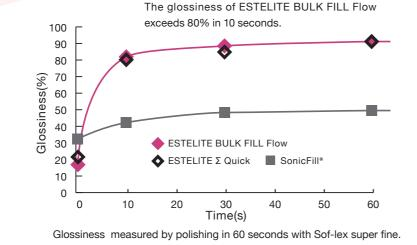
The spherical shape of the Supra-Nano particles and the round shape of the composite filler with small surface area used in ESTELITE BULK FILL Flow does not limit the movement of the fillers, causing less friction among the particles

and matrix. While the material polymerizes, the resin shrinks inwards and the fillers are able to adjust their positions to avoid bearing too much stress. As a result, the stress is spread evenly ເວັ 0.2 among the particles and the shrinkage of the composite resin is decreased.



#### **Easy Polishing**





#### Good Cavity Adaptation







ESTELITE BULK FILL Flow adapts to the size and shape of any cavity, and because of its

